FIBRE OPTIC SENSOR FOR DIN RAIL MOUNTING









- 10 bit resolution models with 500 µs response for high operating distances
- 12 bit resolution models with 50 µs response and 4 digit display for high speed
- Cost-effective models with multiturn trimmer adjustment
- EASYtouch™ push-button setting with remote control, keylock and output delay
- Ultra-thin housing with CLEARLOCK™ patented fibre fixing system

S7 SERIES

the 1st in Europe

The **\$7** series is the first fibre optic amplifier to be manufactured in Europe that is equipped with a full 4 digit display, confirming Datasensor's technological leadership. With its slim 10mm body width, the **\$7** represents the ideal solution for all applications requiring high accuracy sensing combined with very compact dimensions.

The high resolution 12 bit amplifier has a response time of 50 µs for a switching frequency of 10 Khz; 4096 resolution steps make the **S7** series perfect for ultra high precision detection of small objects and low colour contrasts.

This is made easier by the integral 4 digit display, which clearly indicates the received signal, selected time delay and the adjustable set point values. Moreover, the white light LED emission possibility enhances the contrast detection.

Installing and setting the **S7** is easy and rapid, thanks to the patent-covered $CLEARLOCK^{TM}$ fibre fixing and $EASYtouch^{TM}$ adjustment system that offers remote setting, keylock and activation of the output OFF delay function.

Furthermore new versions of the **S7** series are available with multiturn mechanical trimmer threshold adjustment for cost-oriented applications.



The ultra-thin housing is specifically designed for side-by-side mounting on DIN rail where space is limited or mounting through two M3 clearance holes onto the side of a machine. The CLEARLOCK™ fibre-optic fixing system assists reliable insertion of standard and high performance fibre-optics. 2.2mm Ø EASYtouch™ one touch setting procedure automatically selects the best detection conditions. For critical applications a two touch setting is provided for fine tuning. S7 benefits from remote teach, keypad lock and delay off timing functions. For further information on our extensive range accessories please see our OF and OFA fibre optic datasheet.





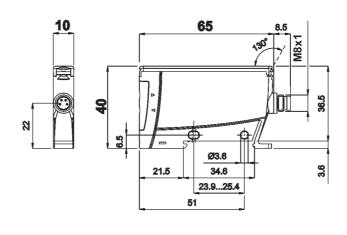
 $CLEARLOCK^{TM}$

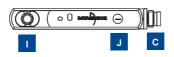
ACCESSORIES

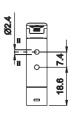
For dedicated accessories refer to the **ACCESSORIES** section of this catalogue

Refer also to Fibre-Optics, Connectors and Fixing brackets of the General Catalogue

DIMENSIONS

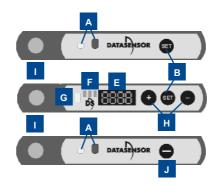








INDICATORS AND SETTINGS




Teach-in button for setting. EASYtouch™ provides two setting modes: standard or fine. Please refer to instructions manual for operating details

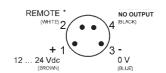
- **OUTPUT** status and READY/ERROR LEDs
- Teach-in push-button
- M8 connector output
- Cable output
- 4 digit display
- STATUS signalling
- **OUTPUT** status LED
- +' e '-' buttons (ADJUST/MENU)
- Fibre lock/unlock button
- Multiturn trimmer

CONNECTIONS











25/50/75/100/300 mm







TECHNICAL DATA

					\neg				
		l		l					اا
		S7-1-E	7-2-E	S7-3-E	4-E	7-5-E	3-9-LS	7-7-E	7-8-E
		S	S	ò	ò	ò	, io	ò	ò
							П		
Proximity operating distance				Ш			Ш		Ш
	0 100 mm (normal mode)			•			•	•	•
	0 50 mm (fast mode)	4	•	Ш		•	Ш		Ш
-	0 25 mm (fast and normal mode)	•	Ш	Ш	•	Ц	Ш		\vdash
Through beam operating dist		_	Ļ	H	\dashv		H		Ļ
	0 300 mm (normal mode)		_	•	-	•	•	•	•
	0 150 mm (fast mode)		•	Н	•	•	Н	_	\vdash
Devices even by	0 75 mm (fast and normal mode)			•	•		•	•	
Power supply:	12 24 Vdc ± 10 % ¹ ≤ 50 mA	•	\perp	•	•	-	•	•	
Consumption: Light emission ² :	red LED 670 nm	_	_		_	_	•	_	
Light emission	white LED 460 630 nm	•	_		•	H	Н	_	Н
Setting:	teach-in SET button	-	•	•	•	•	•	_	Н
Jennig.	remote via cable 3		•	_	•	_	_	•	•
	'+' e '-' buttons (ADJUST/MENU)		•		•	•		_	-
	12-turn trimmer	+	Ť	H	Ť	H	H	•	•
Digital setting :	EASYtouch™ or fine	•	•	•	•	•	•	Ť	Н
Digital resolution:	12 bit (4096 points)	•	•	\vdash	•	-	H	-	Н
Digital resolution.	10 bit (1024 points)		Н	•	$\overline{}$	H	•	•	•
Indicators:	yellow USCITA LED	•	•	•	•	•	•	•	
maioatoro:	green / red READY / ERROR LED	+	÷	•	Ť	Ť	•	•	_
-	4 digit display, status bar	•	•	Ň	•	•	H	\dashv	Н
Output type:	PNP, NO (see table)	•	•	•	•	•	•	•	•
	NPN, NO (see table)	•	•	•	•	•	•	•	•
Output current:	≤ 100 mA	•	•	•	•	•	•	•	•
Saturation voltage:	≤ 2 V	•	•	•	•	•	•	•	•
Response time:	500 μs (normal mode)	•	•	•	•	•	•	•	•
	100 μs (fast mode)		•	П		•	П	П	П
	50 μs (fast mode)	•	П	П	•	П	П		П
Switching frequency (max.):	1 kHz (normal mode)	•		•	•		•	•	•
	5 kHz (fast mode)		•	П		•	П		
	10 kHz (fast mode)	•			•				
Operating mode:	light with EASYtouch™or trimmer	•		•	•	•		•	•
	automatic dark / light with fine acq.	•		•			•		Ш
Timing function:	20 ms minimum output ON	•	•		•		_		Ш
Auxiliary functions:	remote 4	•		•			•	•	•
	keylock	•		•	•	•	•		Ш
Connection:	2 m Ø 4 mm cable ⁵	•	•	•				•	
	M8 4-pole connector		\sqcup	Ш	•	$\overline{}$	•		
Electrical protection:	class 2	•	•	•	•	•	•	•	•
Mechanical protection:	IP50		Ļ					•	
Florida de la contenta del contenta del contenta de la contenta del contenta de la contenta del contenta de la contenta del contenta de la contenta del contenta de la cont	IP65	•		•	•				Ļ
Electrical protection device:	A, B ⁶	•	-	•	•	_	•	•	•
Housing material:	ABS	•		•	•	•	•	•	•
Weight:	30 g max.	•	•	•			•		•
Franchis min m to man	115 g max.		Ļ	H	•	\perp	\vdash	•	닏
Functioning temp.:	-10 +55°C	-	•	-	•	•	-	•	
Storage temp.:	-10 +70°C EN 60947-5-2	•	_	_	_	_	-	•	
Reference standard:	EIN 0U947-0-2	•	•	•	•	•	•	•	•

SELECTION TABLE

fibre-optic sensor with display - 2 m cable					
S7-1-E-N	950551080	NPN			
S7-1-E-P	950551090	PNP			
S7-2-E-N	950551000	NPN			
S7-2-E-P	950551010	PNP			

fibre-optic sensor without display - 2 m cable				
S7-3-E-N	950551040	NPN		
S7-3-E-P	950551050	PNP		

fibre-optic sensor with display - M8 connector					
S7-4-E-N	NPN				
S7-4-E-P	950551110	PNP			
S7-5-E-N	950551020	NPN			
S7-5-E-P	950551030	PNP			

fibre-optic sensor without display - M8 connector				
S7-6-E-N	-6-E-N 950551060			
S7-6-E-P	950551070	PNP		

fibre optic sensor with trimmer - 2 m cable					
S7-7-E-P	950551120	PNP			
S7-7-F-N	950551130	NPN			

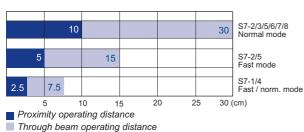
fibre optic sensor with trimmer - M8 connector					
S7-8-E-P	950551140	PNP			
S7-8-E-N	950551150	NPN			



TECHNICAL NOTES

- ¹ Limit values
- 2 Average life of 100.000 h with T_A = +25 $^{\circ} \mathrm{C}$
- ³ Connect to 0 V when remote wire not used
- ⁴ Active with remote at +V at power on
- ⁵ PVC, 4 x 0.14 mm²
- ⁶ A reverse polarity protection
 - B overload and short circuit protection

DETECTION DIAGRAMS

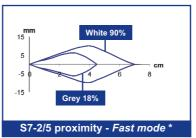


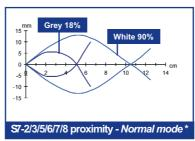
Standard fibre-optics:

OF-42-ST-20 proximity / OF-43-ST-20 through beam

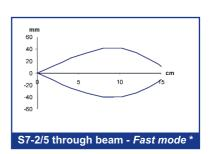
High efficiency fibre-optics or accessory lenses can be used to obtain larger operating distances. Refer to **Fibre-optics** (A.02) of the **General Catalogue**

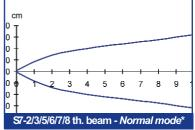
Note: the detection diagrams of the S7-1/4 models in normal and fast mode, corresponds to the values of the S7-2/5 models in fast mode, but with half the operating distance





^{*} standard fibre-optics



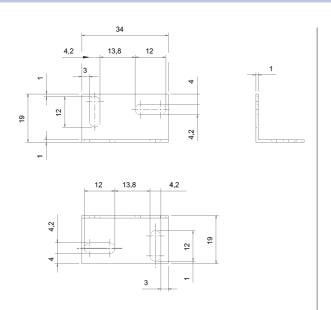


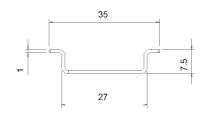


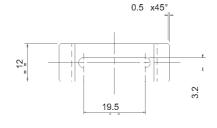
MODEL SELECTION AND ORDER INFORMATION

MODEL	CONNECTION	OUTPUT	DISPLAY	SETTING	EMISSION	CODE N°
S7-1-E-N	4-pole cable	NPN	yes	push-button	white LED	950551080
S7-1-E-P	4-pole cable	PNP	yes	push-button	white LED	950551090
S7-2-E-N	4-pole cable	NPN	yes	push-button	red LED	950551000
S7-2-E-P	4-pole cable	PNP	yes	push-button	red LED	950551010
S7-3-E-N	4-pole cable	NPN	no	push-button	red LED	950551040
S7-3-E-P	4-pole cable	PNP	no	push-button	red LED	950551050
S7-4-E-N	M8 4-pole connector	NPN	yes	push-button	white LED	950551100
S7-4-E-P	M8 4-pole connector	PNP	yes	push-button	white LED	950551110
S7-5-E-N	M8 4-pole connector	NPN	yes	push-button	red LED	950551020
S7-5-E-P	M8 4-pole connector	PNP	yes	push-button	red LED	950551030
S7-6-E-N	M8 4-pole connector	NPN	no	push-button	red LED	950551060
S7-6-E-P	M8 4-pole connector	PNP	no	push-button	red LED	950551070
S7-7-E-P	4-pole cable	PNP	no	trimmer	red LED	950551120
S7-7-E-N	4-pole cable	NPN	no	trimmer	red LED	950551130
S7-8-E-P	M8 4-pole connector	PNP	no	trimmer	red LED	950551140
S7-8-E-N	M8 4-pole connector	NPN	no	trimmer	red LED	950551150

ACCESSORIES







ST-505

CRD-5000

ACCESSORY SELECTION AND ORDER INFORMATION

MODEL	DESCRIPTION	CODE N°
ST-505	1 pc 'L'- shaped fixing support	95ACC1300
CRD-5000	1 pc fixing support on DIN rail	95ACC1290

Refer also to Accessories for Sensors of the General Catalogue













Distributed by:

HEADQUARTERS

DATASENSOR SpA

via Lavino, 265 - 40050 Monte San Pietro, BO - Italy Tel. +39 051/6765611 • Fax +39 051/6759324 www.datasensor.com • e-mail info@datasensor.com

Datasensor SpA endeavours to continuously improve and renew its products; for this reason the technical data and contents of this catalogue may undergo variations without prior notice. For correct installation and use Datasensor SpA can guarantee only the data indicated in the instruction manual supplied with the products.

Printed in Italy in November 2005 Rev. 04